

Houlihan Lokey

1H 2023 PropTech Market Update

July 2023

Executive Summary—1H 2023 PropTech Market Update

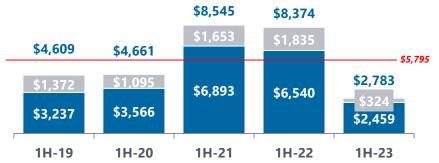
The PropTech market saw one of the lowest first-half funding totals since Houlihan Lokey began tracking the space, but positive momentum in Q2 signals a potentially stronger 2H.

- Macro concerns around the broader tech market and higher interest rates led to a slower start to 2023 in the PropTech market; however, there was still ~\$2.8 billion in growth equity and debt financing and 45 M&A transactions in the U.S. PropTech market in 1H 2023.
- The PropTech market had a **particularly weak Q1 in 2023** with one of the lowest investment levels in recent years, but an **uptick in investment during Q2**, **led by a larger number of later-stage rounds**, is fueling optimism for a stronger 2H in the sector.
- PropTech public equities have rallied, with the Houlihan Lokey PropTech public market index ⁽¹⁾ outperforming the S&P 500 in both 1H 2023 and the LTM period. PropTech SPACs also saw equity appreciation in 1H 2023, although they remain down in the LTM period and have underperformed the broader market.
- PropTech remains <u>a very diverse market</u>: some end markets may be more affected by higher interest rates (e.g., mortgage tech), but there is still a large opportunity due to increasing technology adoption among real estate investors and property managers looking to streamline operations and increase efficiency.

U.S. PropTech Investment Activity and M&A Have Fallen in 1H 2023

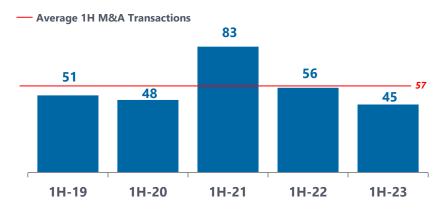


(\$M) Equity Raise Value Debt Raise Value — Average 1H Total Value



Sources: PitchBook.com, CBInsights.com, company filings, company websites, press releases.

(1) PropTech Index includes all companies shown on page 14, except for companies that went public via SPACs and is weighted on a market-capitalization basis.



1H U.S. PropTech M&A Transactions—Trailing Five Years

2 Houlihan Lokey

Executive Summary—Q2 2023 PropTech Market Update (cont.)

Multiple, high-profile PropTech investments / transactions were announced in Q2 2023, signaling an uptick in momentum.

- Q2 2023 saw renewed activity in capital investment and M&A in the category:
 - ~\$1.5 billion in growth equity and debt investment into the U.S. PropTech market in Q2 2023 across 70+ investments.
 - ~17 financing rounds of more than \$20 million, seven of which were over \$50 million, marking a return of larger financing rounds;
 EquipmentShare, Avenue One, and Measurabl (among others) announced significant capital raises.
 - M&A activity increased QoQ with 23 announced transactions in Q2 2023, largely led by strategic consolidators, including Latch's acquisition of Honest Day's Work and Setpoint's acquisition of Resolute.



- Q2 saw a continued shift in the end market focus toward enterprise-oriented SaaS solutions in the commercial and multi-family sectors, as well as a **focus on higher-quality assets with a demonstrated track record of profitability**. Looking forward, we expect that:
 - The market will increasingly value businesses that have used capital efficiently to build a strong profitability and growth profile.
 - Financial sponsors will face increasing pressure to deploy dry powder, but the focus will remain on reserving premium multiples for top-quality
 assets with differentiated growth, retention, and cash flow metrics.
 - The PropTech market will continue to rebound as investors adjust to higher interest rates and the overall technology landscape continues to see returns in the public market.

Sources: PitchBook.com, CBInsights.com, company filings, company websites, press releases.

(1) Deal values represent enterprise values.

(2) Implied EV consists of 29M shares of Latch, Inc., and \$22M in unsecured promissory notes.



Recent Investments Highlight Rebound off Q1 Trough and Continued Shift in Sector Focus

Increased PropTech investment volume in Q2 2023 was largely driven by growth-stage rounds in the commercial and multi-family categories.

• Average investment size increased in Q2 2023 but remains below 2022 levels, reflecting a continued focus on funding later-stage, capital-efficient businesses.



Average U.S. PropTech Investment Deal Size (\$M)



Number of \$20M+ U.S. PropTech Investments

Commercial / Multi-Family Has Increased Its Share of PropTech Equity Investment by Category

• Investors continue to shift capital away from residential in favor of commercial and multi-family, highlighted by rounds raised by market leaders, including Measurabl and EliseAI, in Q2 2023.



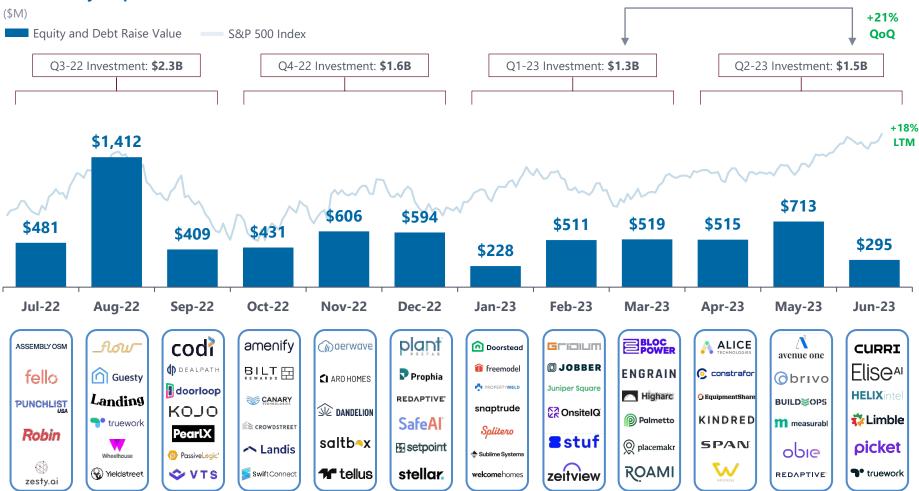
Sources: PitchBook.com, CBInsights.com, company filings, company websites, press releases.

4 Houlihan Lokey

PropTech Market Activity Has Begun to Rebound in 2023

Following two below-average quarters, May 2023 saw the highest investment volume recorded since August 2022 as the PropTech market began to show signs of recovery.

LTM Monthly PropTech Growth Investment vs. S&P 500 Index

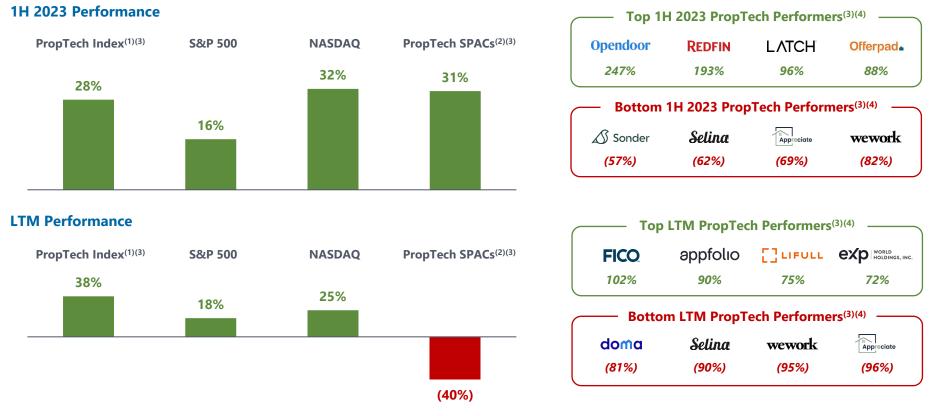


Sources: PitchBook.com, CBInsights.com, S&P Capital IQ as of 6/30/2023, company filings, company websites, press releases.

Strong 1H PropTech Public Market Performance Fueled by Broader Tech Market Rebound

Despite market headwinds during the first half of 2023, PropTech stocks have continued to perform well, along with the broader tech market.

- Houlihan Lokey's PropTech Index (1) outperformed the S&P 500 in both 1H 2023 and the LTM period.
- PropTech SPACs rebounded off their lows in 1H 2023 but remain down in the LTM period.

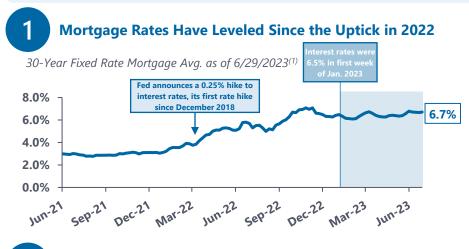


Sources: PitchBook.com, CBInsights.com, company filings, company websites, press releases.

- (1) PropTech Index includes all companies shown on page 14, except for companies that went public via SPACs and is weighted on a market-capitalization basis.
- (2) PropTech SPACs include Porch, Opendoor, Open Lending, UWM, Selina, Matterport, SmartRent, Nextdoor, Vacasa, WeWork, Appreciate, Sonder, Latch, Offerpad, Hippo, and Doma and are weighted on a market-capitalization basis.
- (3) Individual companies' performances are based on stock price performance as of 6/30/2023.
- (4) The performers in consideration are all companies shown on page 14 and companies that went public via SPACs.

Market Starting to Adjust to the Reality of Higher Rates With a Modest Improvement in the Residential Housing Market

Rising interest rates have driven a significant slowdown in residential real estate and mortgage markets, but sales have begun to return as the market adjusts to the higher rates.



3

Fed Interest Rate Hikes Drove a Rapid Slowdown in **Residential Transactions in the Past Three Quarters**

Existing home sales growth declined 29% YoY in Q1 2023 and is expected to remain depressed in Q2.



Existing Home Sales (SAAR, M) and YoY Growth⁽²⁾⁽³⁾

Monthly Home Sales Have Remained Steady in 2023 as Consumers Adjust to Higher Rates

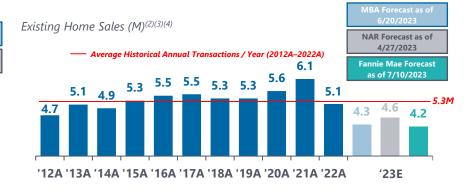
Seasonally Adjusted U.S. Existing Home Sales Annual Rate (in M)⁽²⁾





Existing Home Sales Expected to Fall Below Historical Average in 2023

Forecasts for 2023 have been revised down 1% on average since the start of the year.



(3) Mortgage Bankers Association (MBA)

(4) Fannie Mae.

(1) Freddie Mac.

(2) National Association of Realtors (NAR).

Increase in Existing Home Sale Prices Driving Improved Homebuilder Activity

Despite the overall slowdown in the residential real estate market, homebuilder activity has picked up significantly throughout 1H 2023.



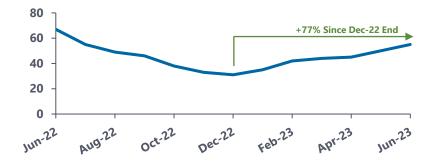
Existing Home Sale Prices Have Remained High and

Prices have remained elevated in 2023, with sale prices rising 12%

Seen a Minor Uptick in 1H 2023

Leading to Homebuilder Sentiment Rebounding From December 2022 Lows...

NAHB / Wells Fargo Housing Market Index⁽³⁾



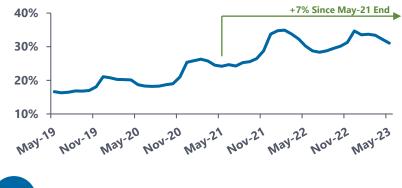
National Association of Realtors (NAR).
 NAR and U.S. Census Bureau.

2 Wi

With Existing Home Sale Volume Depressed, yet Continued High Prices, the Share of New Single-Family Homes for Sale Has Risen

Existing home sales decreased last year leading to a **greater share of newly constructed homes on the market.**

U.S. New Single-Family Homes Share of Single-Family Homes for Sale⁽²⁾





...And Home-Builder Stocks Rising in 2023

S&P Homebuilders Select Industry Index⁽⁴⁾

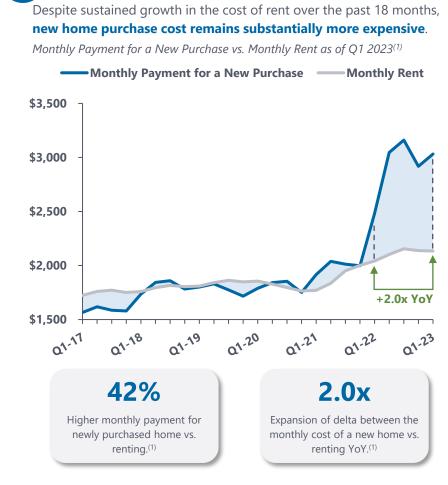


(3) National Association of Home Builders.

(4) S&P Capital IQ as of 6/30/2023.

Home Ownership Remains Materially More Expensive Than Renting Despite Sustained Rent Increases

Elevated interest rates have kept home ownership costs high while new multi-family construction continues to bring new inventory online.



Significant Gap Remains Between Rental and Home Multi-Family Construction Levels Hit Record in May

> Multi-family units under construction hit a record 994,000 in June 2023.⁽²⁾

U.S. Multi-Family Housing Units Under Construction (in Thousands)⁽²⁾



(1) CBRE Research, CBRE Econometric Advisors, Freddie Mac, U.S. Census Bureau, Realtor.com®, FHFA, Q1 2023. (2) U.S. Census Bureau.

Purchase Cost

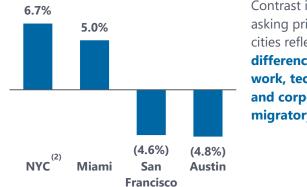
Commercial Real Estate Market Outlook Remains Mixed

The CRE market remains mixed across geographies as concerns linger about the market's ability to digest "maturity wall" refinancing risk and long-term return to office trends.



Changes in Commercial Rent Rates Highlight Divergence Across Markets

YoY change in office rent asking prices per square foot in $Q2-23^{(1)}$

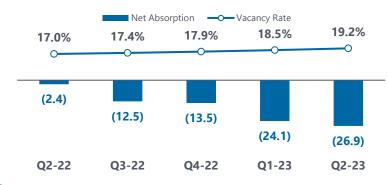


Contrast in office rent asking prices across major cities reflect **geographic** differences in return to work, tech exposure, and corporate migratory patterns.

Net Absorption Reached a Two-Year Low, Vacancy **Rates Climbing**

U.S. net absorption rates are increasingly negative in Q2 2023, marking the sixth consecutive guarter of decline.⁽¹⁾

U.S. Office Market Net Absorption (S.F. in M) and Vacancy Rates (%)⁽¹⁾



U.S. Office Utilization Increasing, but Still Below Pre-Pandemic Levels as Employers Adjust to Hybrid Reality

Kastle's Back to Work Barometer Average for Top 10 U.S. Cities as of the Last Week of the Month⁽²⁾



(1) Cushman & Wakefield, "U.S. Office MarketBeat Q2 2023." (2) Kastle Systems, Back to Work Barometer.



~\$1.5 Trillion "Maturity Wall" Approaching for **Commercial Real Estate Debt**

U.S. Near-Term CRE Debt (\$B)⁽³⁾



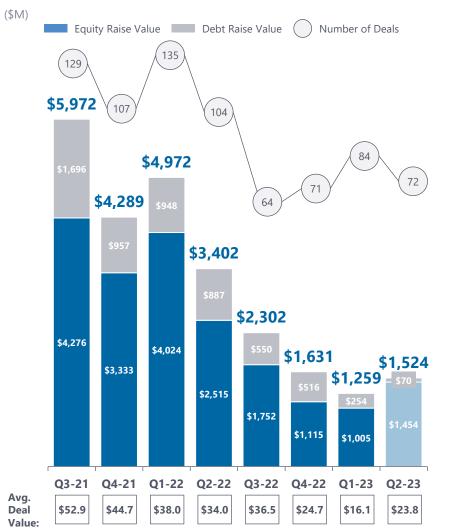
(3) Morgan Stanley, "Scaling Maturity Walls."

With nearly \$1.5 trillion of the outstanding U.S. commercial real estate debt maturing before 2026,

regional banks are under intense scrutiny as the largest lender group to the asset class. Refinancing risk will remain a key challenge through 2025.⁽³⁾



PropTech Private Capital Deal Dashboard—Q2 2023



Q2 2023 U.S. PropTech Financing Activity

Sources: PitchBook.com, CBInsights.com, company filings, company websites, press releases. (1) Extension to Series E, bringing total round funding to \$250M.

Select Q2 2023 U.S. PropTech Financing Transactions

mnany		Equity Invested	Equity Funding to Date	Latest Reported Valuation
imble ^{Gald}	Asset Management	\$58	\$93	\$508
cket LI	FUNDS	\$20	\$36	NA
Seal	POINT72 Ventures	\$35	\$67	\$285
IRRI	Bessemen Venture Partners	\$42	\$51	\$162
	e~ way ventures	\$93	\$179	\$433
-	fika 1. Advisors)	\$50	\$111	\$300
	WESTCAP	\$100	\$160	\$1,000
APTIVE 🧃	Linse Capita l	\$50 ⁽¹⁾	\$438	\$1,000
		\$100	\$236	\$700
mentShare 🤇) BDT&MSD	\$290	\$654	\$3,590
	imble i cket Ll cket Ll iSC ^{AI} : IRRI IRRI /s D>OPS (0' (0' (0' (0' (0' (0' (0' (0' (0' (0'	Imple Implet Asset Asset Management Cket LL FUNDS ISCAI Implet Point72 ISCAI Implet Point72 IRRI Implet Point72 IRRI Implet Point72 Implet Point72 Implet Point72 IRRI Implet Point72 Implet Point72 Implet Point72 Implet Point72 Implet Point72 Implet Point72 Implet Point72 Implet Point Poin	Investor(s) Invested Impany Investor(s) Invested Imple Impany Asset Management \$58 Imple Imple PointT72 \$35 Imple Imple PointT72 \$35 Imple Imple PointT72 \$42 Imple Imple Imple \$93 Imple Imple Imple \$93 Imple Imple Imple \$50 Imple Imple Imple \$100 Imple Imple Imple \$100	Investor(s)Equity InvestedFunding to DateImbleImagement\$58\$93CketLL FUNDS\$20\$36ISCAIImagement\$35\$67IRRIImagement\$42\$51IRRIImagement\$93\$179IRRIImagement\$50\$111Imagement\$50\$111Imagement\$50\$160Imagement\$50\$160Imagement\$50\$160Imagement\$50\$160Imagement\$50\$160Imagement\$50\$160Imagement\$100\$160Imagement\$100\$236

11 Houlihan Lokey

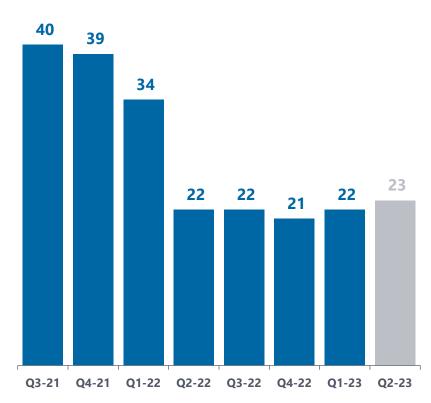
PropTech M&A Deal Dashboard—Q2 2023

Q2 2023 U.S. PropTech M&A Activity

(\$M)

Q2 2023 M&A Activity

Four PE-led deals and 19 strategic-led deals (including PE-backed strategics)



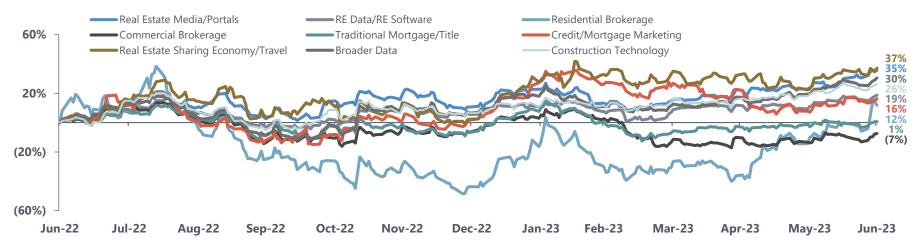
Sources: PitchBook.com, CBInsights.com, company filings, company websites, press releases. (1) Implied EV consists of 29M shares of Latch, inc. and \$22M in unsecured promissory notes.

Select Q2 2023 U.S. PropTech M&A Transactions

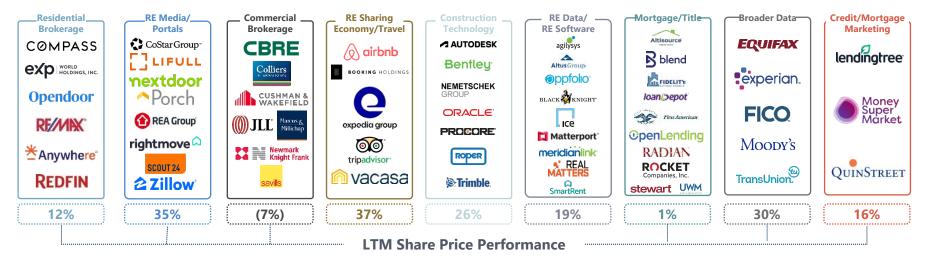


PropTech Public Company Performance

LTM Share Price Performance



Public PropTech Ecosystem

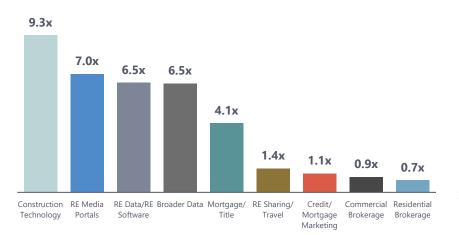


Source: S&P Capital IQ as of 6/30/2023.

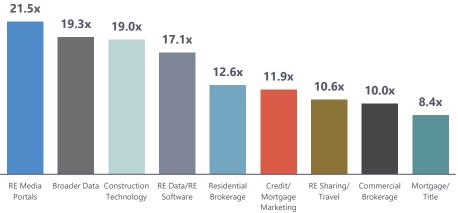


PropTech Public Company Valuation

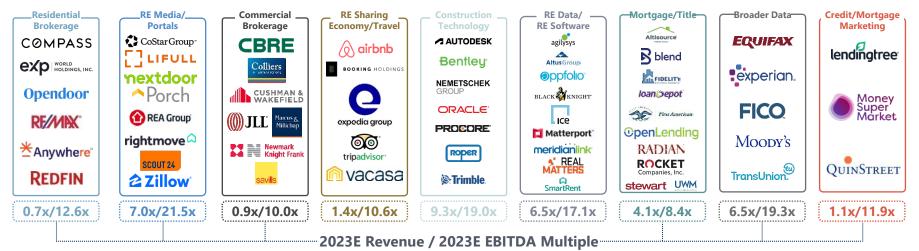
Enterprise Value / 2023E Revenue



Enterprise Value / 2023E EBITDA



Public PropTech Ecosystem



Source: S&P Capital IQ as of 6/30/2023.

Note: Multiples represent median value of sector group.

14 Houlihan Lokey

Houlihan Lokey Advises Stirling Square on Its Acquisition of Infobric

Transaction Overview



Houlihan Lokey acted as the exclusive financial advisor to Stirling Square Capital Partners on its acquisition of Infobric from Summa Equity.

- On June 21, 2023, Stirling Square Capital Partners announced it had agreed to acquire Infobric from Summa Equity.
- Infobric, headquartered in Sweden with operations across the Nordics and the United Kingdom, provides end-to-end construction software products supporting the digitalization of the construction industry.
- Infobric enables its customers to manage site safety, machinery and • equipment, contracts, and workers and provides efficient sharing of resources and workforce optimization.
- Since being acquired by Summa in 2018, Infobric has pursued impressive ۰ geographical growth and expanded its offering, while making several acquisitions across the sector. Infobric is now the market leader in Sweden, Norway, and the U.K.

Company Highlights⁽¹⁾



Selected Transaction Commentary

We are proud to welcome Stirling Square as our new investor as they bring sector expertise, local market knowledge as well as pan-European expertise which will be critical as we continue to expand internationally. Importantly, they also share Infobric's values as growth-oriented, long-term entrepreneurial investors who share our commitment to sustainability.

-Dan Friberg, President and CEO, Infobric

We are delighted to invest in Infobric alongside its ambitious management team who have built a software leader in the build phase of the construction value chain. We look forward to bringing our experience in the contech sector to support the business to accelerate its impressive growth trajectory, including enabling further international growth and expanding the software offering.

-Patrick Severson, Partner, Stirling Square

Infobric Platform





Data Sharing

Between Sites

Management

Highly Active Global PropTech Team

U.S. PropTech Team



Chris Gough Managing Director +1 415.273.3696 Chris.Gough@HL.com



Rip Furniss Senior Vice President +1 646.259.7483 <u>Rip.Furniss@HL.com</u>



Pat Hagerty Vice President +1 646.259.7528 Pat.Hagerty@HL.com

European PropTech Team



Dominic Orsini Managing Director +44 (0) 161 240 6447 Dominic.Orsini@HL.com



Mark Fisher Managing Director +44 (0) 20 7907 4203 MFisher@HL.com



Raymond Fröjd Managing Director +46 (0) 70 747 25 17 Raymond.Frojd@HL.com


Leader in PropTech Advisory



Tombstones included herein represent transactions closed from 2016 forward.

*Selected transactions were executed by Houlihan Lokey professionals while at other firms acquired by Houlihan Lokey or by professionals from a Houlihan Lokey joint venture company.





Avenue One Raises \$100 Million Strategic Financing Round

Transaction Overview



- On May 15, 2023, Avenue One announced its \$100 million funding round led by WestCap at a \$1.0 billion postmoney valuation.
- The new investment will be used to further develop the company's technology and data platform, expand its local partner network, and support the growth of its institutional marketplace.
- Since its founding in 2020, Avenue One has expanded its footprint to 21 U.S. markets.

Avenue One Overview

Selected Current	MetLife	
Description	Avenue One is a property techno marketplace for institutional own residential homes. The company finances, manages, and disposes on behalf of investors, delivering estate data, analytics, and operat properties at scale.	ers, buyers, and sellers of sources, underwrites, renovates, of single-family rental portfolios the benefits of real-time real
Founded	2020	
Headquarters	New York, NY	

Investment Management

Selected Deal Commentary

Investors

Today we stand on the shoulders of these world-class investors who have committed to supporting our work with local real estate businesses across the country... Local partners are the bedrock of our thriving ecosystem fueled by efficient access to the capital markets.



Since our initial investment in 2020, Avenue One has scaled substantially, developing infrastructure that enables investors to efficiently access and manage a historically manual asset call. By prioritizing local partnerships, Avenue One has access to unique market insights, which has further differentiated their platform within the industry.

WESTCAP

-Joshua Dart Principal, WestCap



Sources: PitchBook.com, Bloomberg, company website, press releases.

Houlihan Lokey 18



Buv

Source

Renovate Local Network of Renovation Partners That Elevate Property Quality

Avenue One Platform Overview

Lease

Easily Secure High-Quality, Long-Term Tenants via Property Management Partners

Utilize Proprietary Data and Insights to Find Under-Valued SFR Properties

Manage

Partner With Hundreds of Local Real Estate Businesses to Efficiently Manage SFR Properties

Measurabl Raises \$93 Million Series D

Transaction Overview



- On May 31, 2023, Measurabl announced its \$93 million Series D co-led by Energy Impact Partners and Sway Ventures at a \$433 million post-money valuation.
- The new funding will be used to enhance the company's technology and data platform, expand its local partner network, and support the growth of its institutional marketplace.
- Since its founding in 2013, Measurabl has raised ~\$179 million and grown to more than 200 employees.

Measurabl Overview

Headquarters	San Diego, CA
Founded	2013
Description	Developer of a data management platform intended to provide informed analysis of sustainability performance. The company's cloud-based platform collects data, creates investment-grade sustainability reports, and offers alerts regarding improvement opportunities in environmental, social, and governance programs, enabling clients to collect sustainability data, analyze and accurately report on performance, and identify efficiency opportunities.
Selected Current Investors	© CAMBER CREEK C MODERNE /sway ventures

Measurabl Platform Overview



Automate the collection of meter-level electricity, water, fuel, district, and waste data from thousands of utilities and track progress toward sustainability targets.



Streamline the arduous annual reporting process to frameworks such as GRESB and CDP. You can also customize your own ESG reports on demand.

> **\$2T** Asset Value

Ś



Maintain social and governance documents alongside your environmental data. Ensure your green building certifications are always up-to-date.

Act

92

Countries

Leverage accurate, asset-level ESG data so you can implement physical climate risk strategies, improve operational efficiencies, and gain better access to capital.

> **37%** Top Asset Managers

Selected Deal Commentary

Measurabl's...solutions are critical for companies seeking to streamline their operations and gain a competitive edge in an increasingly data-driven world... As the real estate industry moves toward a more sustainable future, Measurabl's innovative approach to data management will be essential in providing investment-grade reporting and analysis. This is not just a matter of meeting ESG standards; it is a financial imperative.

-Brian Nugent, General Partner, Sway Ventures



Sources: PitchBook.com, company website, press releases.

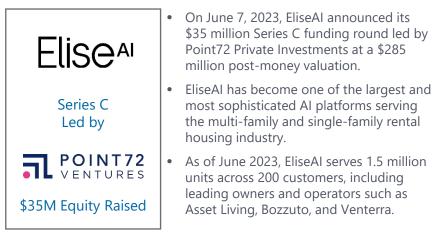
15**B**

Square Feet




EliseAl Raises \$35 Million Series C

Transaction Overview



EliseAI Platform Overview



EliseAl Overview

Headquarters Founded	New York, NY 2017	
Description	family and single-family renta products automate conversat renters and property manage	nal AI platform serving the multi- I real estate industry. The company's ions between potential and current rs via SMS, email, phone, and webchat ugh integrations with key software
Selected Current Investors)JLL/Spark	MARTINSONVENTURES
Selected Deal	Commentary	

We started this company with the vision of using the most advanced technology to transform the industries fundamental to our lives. We are incredibly proud of the change we have driven in the real estate industry over the last 6 years. We are thrilled to bring on new partners to enable us to continue to innovate and push into new markets. —**Minna Song**, CEO, EliseAl We are incredibly excited to be partnering with EliseAI for the next step of their journey. We believe they have the right team, experience, and technology to bring cutting-edge conversational AI to the real estate industry and unlock a new era of business efficiency.

—**Eddie Kang**, Partner, Point72



Sources: PitchBook.com, company website, press releases.



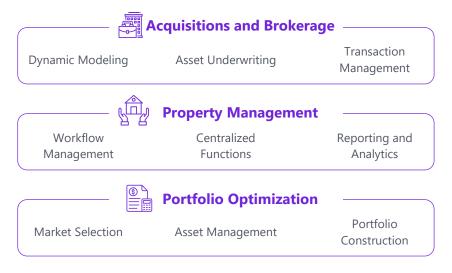
Picket Homes Raises \$20 Million Series B

Transaction Overview



- On June 20, 2023, Picket Homes announced its \$20 million Series B funding round led by LL Funds.
- The Picket investing platform analyzes supply and demand dynamics in more than 25 rental markets nationwide and automatically evaluates the investment potential of more than 50 million singlefamily properties.
- Last year, Picket helped its clients invest more than \$270 million in single-family rentals.

Picket Platform Overview




Sources: PitchBook.com, company website, press releases.

Picket Homes Overview

Headquarters	Nashville, TN		
Founded	2019		
Description	Developer of an acquisitions and pr designed to help professional inves and manage homes efficiently natio include providing data and return n market single-family listings, transa- leasing management, and hassle-fre	tors identify, underwrite, acquire onwide. The company's services nodeling for active and off- ction services, renovations and	
Selected Current Investors	LL FUNDS CHO APITAL	maveron RET Ventures.	
Selected Deal Commentary			

Picket's growth has been significant in the last 18 months, and the company's ability to rapidly innovate on behalf of single-family investors of every size is unmatched. We're thrilled to be able to offer investors access to advanced data, analysis, and tools that simplify and streamline the real estate investing process.

-Quinten Shay, **CEO**, Picket Homes Picket is dedicated to building the industry's highest-quality residential real estate investing tools and services, and its success is a reflection of that focus. The platform seamlessly integrates data between stages of the investment process to give investors powerful insight into investment opportunities, the acquisition pipeline, and portfolio performance overall. -Jim Morrissey, Partner, LL Funds



Spotlight on Commercial, Multi-Family, and Construction PropTech Reports

Click on the images below to access Houlihan Lokey's recent sector specific reports.



Commercial Real Estate Technology Report



Multi-Family Technology Report



Construction Technology Report

A Global Leader in Technology Advisory

Partner-Led Approach

Providing unbiased, insightful advice in the best interest of our clients, Houlihan Lokey will have **significant senior resources dedicated** to guiding clients.

Key Facts and Figures



Significant experience and expertise across vertical and horizontal business management software, HCM, property tech, tech-enabled services, UCaaS, industrial tech, data and analytics, fintech, adtech, and cyber.

2022 M&A Advisory Rankings All Global Technology Transactions

	Advisor	Deals	3
1	Houlihan Lokey	116	
2	Goldman Sachs	106	
3	Morgan Stanley	79	
4	Rothschild	76	
5	JP Morgan	75	

Knowledge Our global footprint with offices in key M&A markets in the Americas, Asia, and Europe gives us integrated coverage, while our local roots mean that we have a strong understanding of the markets

15 technology offices globally

we cover.

220+ technology-focused bankers

40+ technology-focused Managing Directors

24 senior officers dedicated to the sponsor community the America's and Europe.

Coverage of **1,000**+ private equity firms, **250**+ credit funds, and **70**+ family offices.

Catalog and deal experience on financial sponsor preferences and behaviors.

Houlihan Lokey's Capital Markets Group comprises ~90 dedicated professionals across 11 offices in five countries that raised approximately **\$25 billion** in capital over the past two years.

Note: Ranking based on data provided by Refinitiv. Excludes accounting firms and brokers.

(1) As of April 31, 2023; excludes corporate MDs.

(2) As of June 30, 2023.

(3) LTM ended March 31, 2023.

Our Tech M&A Team Is No. 1 Globally With Unrivaled Reach

Americas

AtlantaMiamiBaltimoreMinneapolisBostonNew YorkChicagoSan FranciscoDallasSão PauloHoustonWashington, D.C.Los Angeles

Europe and Middle East

Amsterdam Antwerp Dubai **Frankfurt** London Madrid

Manchester

Milan Munich Paris Stockholm Tel Aviv Zurich

Beijing Fukuoka Gurugram Hong Kong SAR **Mumbai**

Asia-Pacific

Nagoya Shanghai Singapore Sydney Tokyo

No. 1 TECH M&A ADVISOR* **36** LOCATIONS WORLDWIDE 220+ TECHNOLOGY BANKERS 40+ TECH MANAGING DIRECTORS

116 TECHNOLOGY DEALS IN CY22

Local Technology team

Houlihan Lokey 💦

25

Disclaimer

© 2023 Houlihan Lokey. All rights reserved. This material may not be reproduced in any format by any means or redistributed without the prior written consent of Houlihan Lokey.

Houlihan Lokey is a trade name for Houlihan Lokey, Inc., and its subsidiaries and affiliates, which include the following licensed (or, in the case of Singapore, exempt) entities: in (i) the United States: Houlihan Lokey Capital, Inc., and Houlihan Lokey Advisors, LLC, each an SEC-registered broker-dealer and member of FINRA (www.finra.org) and SIPC (www.sipc.org) (investment banking services); (ii) Europe: Houlihan Lokey Advisory Limited, Houlihan Lokey EMEA, LLP, Houlihan Lokey (Corporate Finance) Limited, and Houlihan Lokey UK Limited, authorized and regulated by the U.K. Financial Conduct Authority; Houlihan Lokey (Europe) GmbH, authorized and regulated by the German Federal Financial Supervisory Authority (Bundesanstalt für Finanzdienstleistungsaufsicht); (iii) the United Arab Emirates, Dubai International Financial Centre (Dubai): Houlihan Lokey (MEA Financial Advisory) Limited, regulated by the Dubai Financial Services Authority for the provision of advising on financial products, arranging deals in investments, and arranging credit and advising on credit to professional clients only; (iv) Singapore: Houlihan Lokey (Singapore) Private Limited and Houlihan Lokey Advisers Singapore Private Limited, each an "exempt corporate finance adviser" able to provide exempt corporate finance advisory services to accredited investors only; (v) Hong Kong SAR: Houlihan Lokey (China) Limited, licensed in Hong Kong by the Securities and Futures Commission to conduct Type 1, 4, and 6 regulated activities to professional investors only; (vi) India: Houlihan Lokey (Auvisory (India) Private Limited, registered as an investment adviser with the Securities and Exchange Board of India (registration number INA00001217); and (vii) Australia: Houlihan Lokey (Australia) Pty Limited (ABN 74 601 825 227), a company incorporate in Australia and licensed by the <u>Australian</u> <u>Securities and Investments Commission</u> AFSL number 474953) in respect of financial services provided to wholesale clients only. In the United Kingdom, European Econ

Houlihan Lokey gathers its data from sources it considers reliable; however, it does not guarantee the accuracy or completeness of the information provided within this presentation. The material presented reflects information known to the authors at the time this presentation was written, and this information is subject to change. Any forward-looking information and statements contained herein are subject to various risks and uncertainties, many of which are difficult to predict, that could cause actual results and developments to differ materially from those expressed in, or implied or projected by, the forward-looking information and statements. In addition, past performance should not be taken as an indication or guarantee of future performance, and information contained herein may be subject to variation as a result of currency fluctuations. Houlihan Lokey makes no representations or warranties, expressed or implied, regarding the accuracy of this material. The views expressed in this material accurately reflect the personal views of the authors regarding the subject securities and issuers and do not necessarily coincide with those of Houlihan Lokey. Officers, directors, and partners in the Houlihan Lokey group of companies may have positions in the securities of the companies discussed. This presentation upon which to base an investment decision, and should not be construed as such. Houlihan Lokey or its affiliates may from time to time provide investment banking or related services to these companies. Like all Houlihan Lokey employees, the authors of this presentation receive compensation that is affected by overall firm profitability.



CORPORATE FINANCE FINANCIAL RESTRUCTURING FINANCIAL AND VALUATION ADVISORY

HL.com